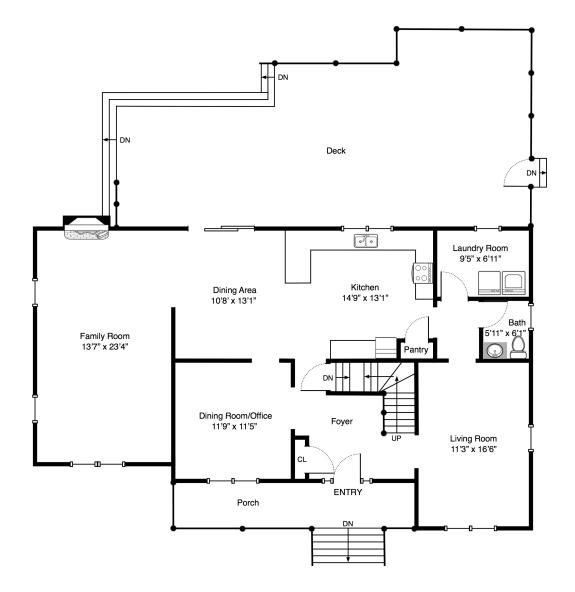
## **39 Nancy Drive, Ashland MA**



Main Level

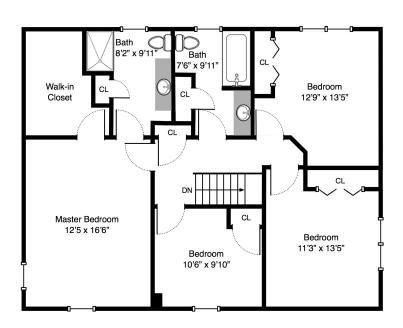




This Floor Plan is an artistic rendering for visual purposes only. It is intended only for marketing purposes. All measurements and annotations are approximate and not drawn to exact scale. Subject to errors and/or omissions. This drawing is licensed for use only by those named on this floor plan. *Copyright* © 2014 by BostonREP.com

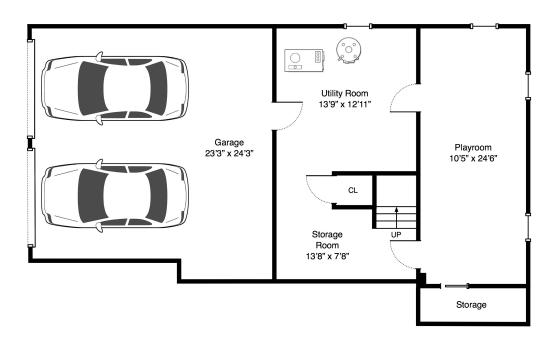
## **39 Nancy Drive, Ashland MA**





Upper Level

Lower Level





This Floor Plan is an artistic rendering for visual purposes only. It is intended only for marketing purposes. All measurements and annotations are approximate and not drawn to exact scale. Subject to errors and/or omissions. This drawing is licensed for use only by those named on this floor plan. *Copyright* © 2014 by BostonREP.com